



FES2DE

Product Summary (@ TA = +25°C)

VRRM (V)	lo (A)	VF Max (V)	IR Max (µA)	Trr (ns)
200	2	0.92	5	25

Description

The FES2DE is a rectifier packaged in the DO-219AA package and is suited as a boost diode in power factor correction circuitry. This device is for use in secondary rectification and freewheeling for ultra-fast switching speed AC-AC and DC-DC converters in high-temperature conditions for consumer applications.

Applications

- Flat Panel Display
- Switching Power Supplies/Chargers
- LED Lighting
- Freewheeling Diode

2.0A SURFACE MOUNT ULTRA-FAST RECTIFIER

Features and Benefits

- Low Profile, Small Form Factor Package
- Low Leakage Current
- Glass Passivated Die Construction
- Superfast Recovery Time for High-Efficiency
- Low Forward Voltage, Low Power Loss
- Lead-Free Finish; RoHS Compliant (Notes 1 & 2)
- Halogen and Antimony Free. "Green" Device (Note 3)
- For automotive applications requiring specific change control (i.e. parts qualified to AEC-Q100/101/200, PPAP capable, and manufactured in IATF 16949 certified facilities), please <u>contact us</u> or your local Diodes representative. <u>https://www.diodes.com/quality/product-definitions/</u>
- An Automotive-Compliant Part is Available Under Separate Datasheet (<u>FES2DEQ</u>)

Mechanical Data

- Case: DO-219AA
- Case Material: Molded Plastic, "Green" Molding Compound. UL Flammability Classification Rating 94V-0
- Moisture Sensitivity: Level 1 per J-STD-020
- Terminals: Matte Tin Finish Annealed over Copper Lead-Frame. Solderable per MIL-STD-202, Method 208 @3

0 2

ANODE

Polarity: Cathode Band

1 C

CATHODE

Weight: 0.016 grams (Approximate)





Top View

Schematic View

Ordering Information (Note 4)

Part Number	Qualification	Case	Packaging
FES2DE-7	Commercial	DO-219AA	3000/Tape & Reel

Notes: 1. EU Directive 2002/95/EC (RoHS), 2011/65/EU (RoHS 2) & 2015/863/EU (RoHS 3) compliant. All applicable RoHS exemptions applied. 2. See https://www.diodes.com/quality/lead-free/ for more information about Diodes Incorporated's definitions of Halogen- and Antimony-free, "Green" and Lead-free.

 Halogen- and Antimony-free "Green" products are defined as those which contain <900ppm bromine, <900ppm chlorine (<1500ppm total Br + Cl) and <1000ppm antimony compounds.

4. For packaging details, go to our website at https://www.diodes.com/design/support/packaging/diodes-packaging/.

Marking Information

DO-219AA					
YWW E2D	þ				

E2D = Product Type Marking Code YWW = Date Code Marking Y = Last Digit of Year (ex: 0 = 2020) WW = Week Code(01~53)

ſ	Year	2020	2021	2022	2023	2024	2025	2026	2027	2028	2029	2030	2031
	Code	0	1	2	3	4	5	6	7	8	9	0	1

Date Code Key



Maximum Ratings (@ T_A = +25°C, unless otherwise specified.)

Single phase, half wave, 60Hz, resistive or inductive load. For capacitive load, derate current by 20%.

Characteristic	Symbol	Value	Unit
Peak Repetitive Reverse Voltage Working Peak Reverse Voltage DC Blocking Voltage	Vrrm Vrwm Vr	200	V
Average Rectified Output Current	lo	2	A
Non-Repetitive Peak Forward Surge Current 8.3ms Single Half Sine-Wave Superimposed on Rated Load	IFSM	50	А

Thermal Characteristics

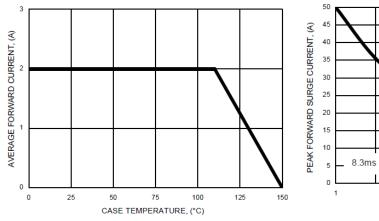
Characteristic	Symbol	Value	Unit
Typical Thermal Resistance Junction to Case	Rejc	25	°C/W
Typical Thermal Resistance Junction to Ambient (Note 5)	Reja	70	°C/W
Typical Thermal Resistance Junction to Lead (Note 5)	Rejl	20	°C/W
Operating and Storage Temperature Range	TJ, TSTG	-55 to +150	°C

Electrical Characteristics (@ T_A = +25°C, unless otherwise specified.)

Characteristic	Symbol	Min	Тур	Max	Unit	Test Condition
Reverse Breakdown Voltage (Note 6)	V(BR)R	200	—	—	V	I _R = 10μA
Forward Voltage	VF	_	0.87	0.92	V	I _F = 2A, T _J = +25°C
Reverse Leakage Current (Note 6)	IR	_	0.01 1.2	5 350	μA	V _R = 200V, T _J = +25°C V _R = 200V, T _J = +125°C
Reverse Recovery Time	trr	_	—	25	ns	IF = 0.5A, IR = 1.0A, IRR = 0.25A
Typical Total Capacitance	Ст		32	_	pF	$V_R = 4V$, f=1MHz

Notes: 5. Thermal resistance test performed in accordance with JESD-51. 6. Short duration pulse test used to minimize self-heating effect.







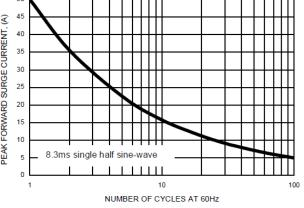
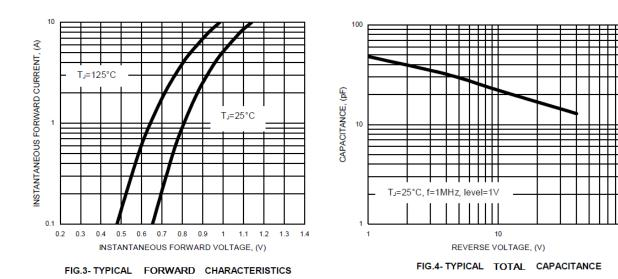


FIG.2- MAXIMUM NON-REPETITIVE SURGE CURRENT



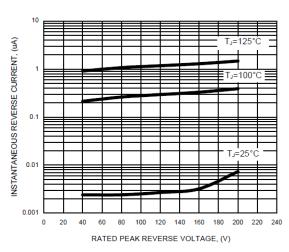


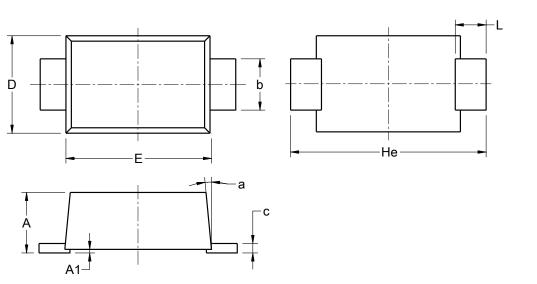
FIG.5- TYPICAL REVERSE CHARACTERISTICS

100



Package Outline Dimensions

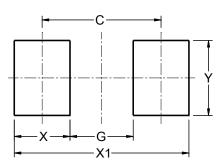
Please see http://www.diodes.com/package-outlines.html for the latest version.



	DO-2	219AA	DO-219AA						
Dim	Min	Max	Тур						
Α	0.81	1.20	1.18						
A1	0.03	0.10	0.07						
b	0.85	1.15	1.00						
c	0.05	0.30	0.15						
D	1.70	2.00	1.90						
Е	2.70	2.90	2.80						
He	3.50	3.90	3.80						
L	0.45	0.75	0.60						
а	0°	8°	5°						
	Dimen	sions	in mm						

Suggested Pad Layout

Please see http://www.diodes.com/package-outlines.html for the latest version.



DO-219AA

Dimensions	Value (in mm)
С	2.86
G	1.52
Х	1.34
X1	4.20
Y	1.80

DO-219AA



IMPORTANT NOTICE

1. DIODES INCORPORATED AND ITS SUBSIDIARIES ("DIODES") MAKE NO WARRANTY OF ANY KIND, EXPRESS OR IMPLIED, WITH REGARDS TO ANY INFORMATION CONTAINED IN THIS DOCUMENT, INCLUDING, BUT NOT LIMITED TO, THE IMPLIED WARRANTIES OF MERCHANTABILITY, FITNESS FOR A PARTICULAR PURPOSE OR NON-INFRINGEMENT OF THIRD PARTY INTELLECTUAL PROPERTY RIGHTS (AND THEIR EQUIVALENTS UNDER THE LAWS OF ANY JURISDICTION).

2. The Information contained herein is for informational purpose only and is provided only to illustrate the operation of Diodes products described herein and application examples. Diodes does not assume any liability arising out of the application or use of this document or any product described herein. This document is intended for skilled and technically trained engineering customers and users who design with Diodes products. Diodes products may be used to facilitate safety-related applications; however, in all instances customers and users are responsible for (a) selecting the appropriate Diodes products for their applications, (b) evaluating the suitability of the Diodes products for their intended applications, (c) ensuring their applications, which incorporate Diodes products, comply the applicable legal and regulatory requirements as well as safety and functional-safety related standards, and (d) ensuring they design with appropriate safeguards (including testing, validation, quality control techniques, redundancy, malfunction prevention, and appropriate treatment for aging degradation) to minimize the risks associated with their applications.

3. Diodes assumes no liability for any application-related information, support, assistance or feedback that may be provided by Diodes from time to time. Any customer or user of this document or products described herein will assume all risks and liabilities associated with such use, and will hold Diodes and all companies whose products are represented herein or on Diodes' websites, harmless against all damages and liabilities.

4. Products described herein may be covered by one or more United States, international or foreign patents and pending patent applications. Product names and markings noted herein may also be covered by one or more United States, international or foreign trademarks and trademark applications. Diodes does not convey any license under any of its intellectual property rights or the rights of any third parties (including third parties whose products and services may be described in this document or on Diodes' website) under this document.

5 products are provided subject to Diodes' Standard Terms and Conditions of Sale Diodes (https://www.diodes.com/about/company/terms-and-conditions/terms-and-conditions-of-sales/) or other applicable terms. This document does not alter or expand the applicable warranties provided by Diodes. Diodes does not warrant or accept any liability whatsoever in respect of any products purchased through unauthorized sales channel.

6. Diodes products and technology may not be used for or incorporated into any products or systems whose manufacture, use or sale is prohibited under any applicable laws and regulations. Should customers or users use Diodes products in contravention of any applicable laws or regulations, or for any unintended or unauthorized application, customers and users will (a) be solely responsible for any damages, losses or penalties arising in connection therewith or as a result thereof, and (b) indemnify and hold Diodes and its representatives and agents harmless against any and all claims, damages, expenses, and attorney fees arising out of, directly or indirectly, any claim relating to any noncompliance with the applicable laws and regulations, as well as any unintended or unauthorized application.

7. While efforts have been made to ensure the information contained in this document is accurate, complete and current, it may contain technical inaccuracies, omissions and typographical errors. Diodes does not warrant that information contained in this document is error-free and Diodes is under no obligation to update or otherwise correct this information. Notwithstanding the foregoing, Diodes reserves the right to make modifications, enhancements, improvements, corrections or other changes without further notice to this document and any product described herein. This document is written in English but may be translated into multiple languages for reference. Only the English version of this document is the final and determinative format released by Diodes.

8. Any unauthorized copying, modification, distribution, transmission, display or other use of this document (or any portion hereof) is prohibited. Diodes assumes no responsibility for any losses incurred by the customers or users or any third parties arising from any such unauthorized use.

Copyright © 2020 Diodes Incorporated

www.diodes.com